

# How to get to ideal view format...

The screenshot displays a Zoom meeting interface. At the top, three video thumbnails are visible: Linda Eickhoff, Timothy Hesselton, and Brant Oliver. Below the thumbnails is the PowerPoint application window, titled "GWEP Learning Collaborative S1.4.19.17\_V3\_BJO.pptx - PowerPoint". The PowerPoint is in "SLIDE SHOW" mode, displaying a slide titled "GWEP2.0 Learning Collaborative Journey". The slide content includes a timeline from March 2017 to February 2018, with key events marked: Mar Bootcamp: AWW, Jun Bootcamp: CCM, Sep Bootcamp: ACP, Nov Bootcamp: Dementia, and Jan Dartmouth CO-OP Annual Meeting. Below the timeline, there are horizontal bars representing the duration of various activities: Bi-Weekly Webinars, Bi-Weekly to Monthly Webinars, AWW (#1-#5), CCM (#7-#10), ACP (#11-#13), and Dementia (#14-#16). A box at the bottom of the slide indicates "GWEP2.0 Learning Collaborative Bootcamp Breakout Sessions: Poster session, manuscript preparation". The bottom of the screen shows the Zoom meeting controls, including Mute, Stop Video, Invite, Manage Participants (3), Share Screen, Chat, Pause/Stop Recording, and End Meeting. On the right side, the Zoom interface shows the "Participants (3)" list with Linda Eickhoff (Host, me), Brant Oliver, and Timothy Hesselton. Below this is the "Zoom Group Chat" window, which shows a list of messages from Brant Oliver to Everyone, including "chat2", "brant", "test2", and "test3". The chat window also has a "To:" dropdown set to "Everyone" and a "Type message here..." input field.

Participants (3)

- LE Linda Eickhoff (Host, me)
- BO Brant Oliver
- TH Timothy Hesselton

Mute All Unmute All More

Zoom Group Chat

From Brant Oliver to Everyone: chat2

From Me to Everyone: brant

From Brant Oliver to Everyone: test2

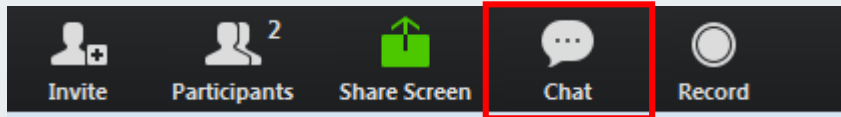
From Brant Oliver to Everyone: test3

To: Everyone More

Type message here...

# Webinar Set up

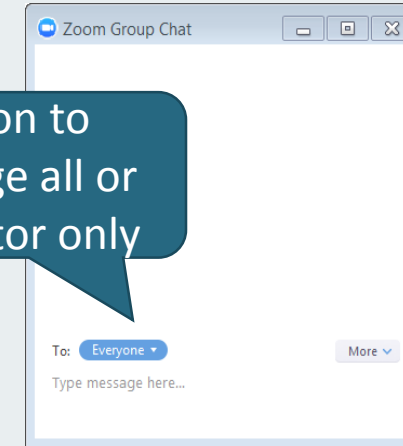
- Activate your 'Chat'



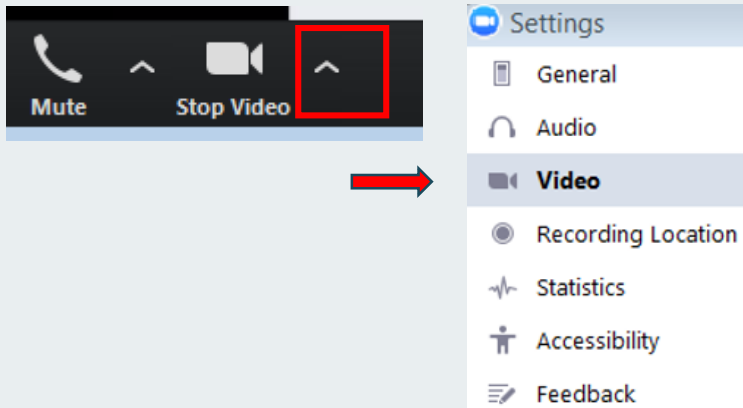
Incoming Message



Option to  
Message all or  
Facilitator only

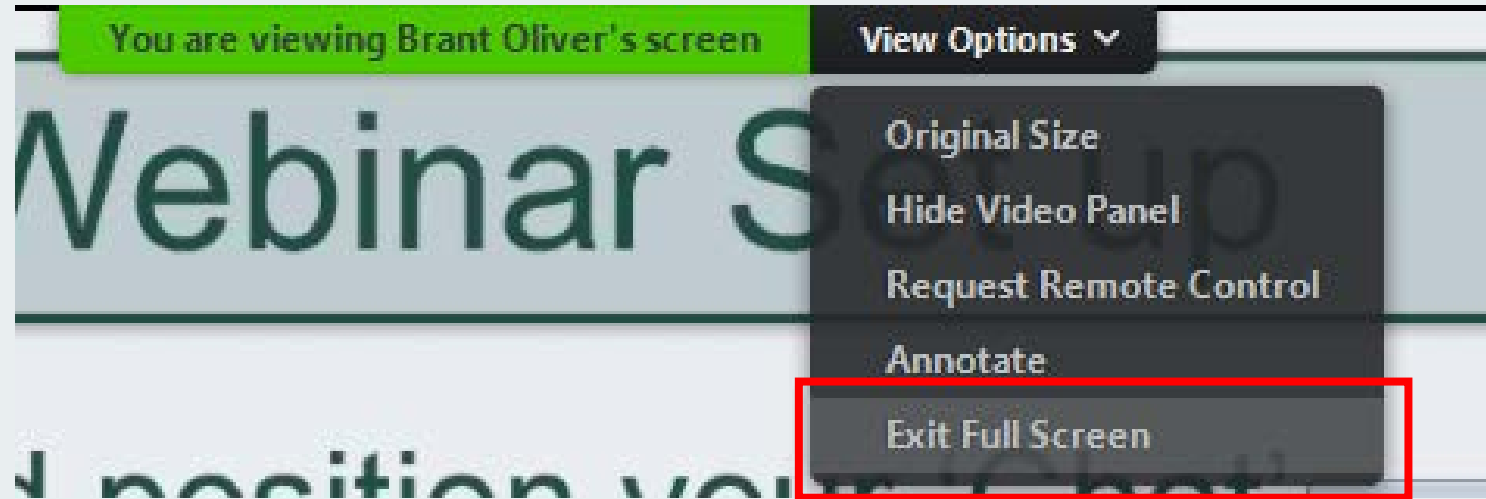


- Activate your 'Video'



- We will record all sessions

# Webinar Set up



# Webinar Set up

The screenshot displays a Zoom webinar interface. At the top, a green banner reads "You are viewing Brant Oliver's screen". Below this, a "View Options" dropdown menu is open, showing options: "Fit to Window", "Request Remote Control", and "Annotate". A red box highlights the "View Options" button and the "Fit to Window" option. The main content area shows a slide titled "GWEP Learning Collaborative S1 4.19.17\_V3\_BJO.pptx - PowerPoint". The slide content includes a timeline for "GWEP2.0 Learning Collaborative" with markers for "Mar Bootcamp: AWW", "Jun Bootcamp: CCM", and "Sep Bootcamp: CCM". A red arrow points to the "Apr" marker on the timeline. The bottom of the slide shows a sequence of events: "Bi-Weekly Webinars" and "AWV #1 #2 #3 #4 #5 #6". On the right side, the "Participants (3)" list shows Linda Eickhoff (Host, me), Brant Oliver, and Timothy Hesselton. Below the participants list are buttons for "Mute All", "Unmute All", and "More". The "Zoom Group Chat" section shows messages from Brant Oliver to Everyone, including "chat2", "brant", "test2", and "test3". The "To:" dropdown is set to "Everyone".